NSSE national survey of student engagement

NSSE 2023 Snapshot

University of Saskatchewan

A Summary of Student Engagement Results

Student engagement represents two critical features of collegiate quality. The first is the amount of time and effort students put into their studies and other educationally purposeful activities. The second is how institutional resources, courses, and other learning opportunities facilitate student participation in activities that matter to student learning. NSSE surveys undergraduate students in their first and final years to assess their levels of engagement and related information about their experience at your institution.

Comparison Group

The comparison group featured in this report is

U15 xON

See your *Selected Comparison Groups* report for details.

This Snapshot is a concise collection of key findings from your institution's NSSE 2023 administration. We hope this information stimulates discussions about the undergraduate experience. Additional details about these and other results appear in the reports referenced throughout.

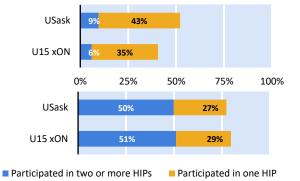
Engagement Indicators Sets of items are grouped into ten			Your students compared with U15 xON	
Engagement Indicators, organized	Theme	Engagement Indicator	First-year	Senior
under four broad themes. At right are summary results for your		Higher-Order Learning		
institution. For details, see your Engagement Indicators report.	Academic Challenge	Reflective & Integrative Learning		
Engugement materiors report.		Learning Strategies		∇
Key:		Quantitative Reasoning	Δ	
Your students' average was significantly ▲ higher (p < .05) with an effect size at least .3 in magnitude.	Learning	Collaborative Learning	∇	∇
Your students' average was significantly \triangle higher ($p < .05$) with an effect size less than .3 in magnitude.	with Peers	Discussions with Diverse Others		
No significant difference.	Experiences	Student-Faculty Interaction		Δ
Your students' average was significantly ∇ lower ($p < .05$) with an effect size less than .3 in magnitude.	with Faculty	Effective Teaching Practices	Δ	Δ
Your students' average was significantly lower ($p < .05$) with an effect size at least .3 in magnitude.	Campus Environment	Quality of Interactions	Δ	
		Supportive Environment	\wedge	

High-Impact Practices

Due to their positive associations with student learning and retention, certain undergraduate opportunities are designated "highimpact." For more details and statistical comparisons, see your *High-Impact Practices* report.

First-year

Service-Learning, Learning Community, and Research w/Faculty Senior Service-Learning, Learning Community, Research w/Faculty, Internship, Study Abroad, and Culminating Senior Experience



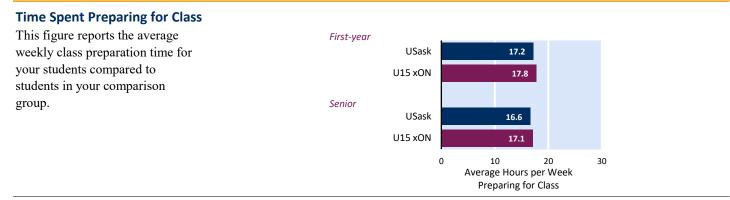


NSSE 2023 Snapshot

University of Saskatchewan

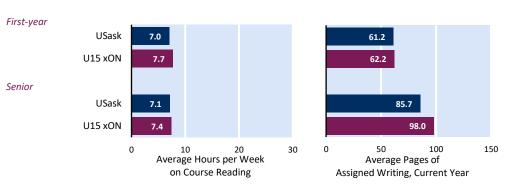
Academic Challenge: Additional Results

The Academic Challenge theme contains four Engagement Indicators as well as several important individual items. The results presented here provide an overview of these individual items. For more information about the Academic Challenge theme, see your *Engagement Indicators* report. To further explore individual item results, see your *Frequencies and Statistical Comparisons*, the *Major Field Report*, the *Online Institutional Report*, or the Report Builder.



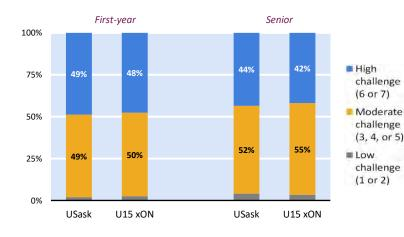
Reading and Writing

These figures summarize the number of hours your students spent reading for their courses and the average number of pages of assigned writing compared to students in your comparison group. Each is an estimate calculated from two or more separate survey questions.



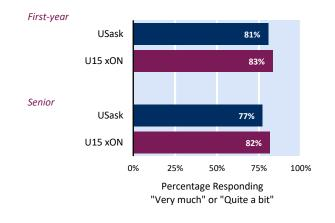
Challenging Students to Do Their Best Work

To what extent did students' courses challenge them to do their best work? Response options ranged from 1 = "Not at all" to 7 = "Very much."



Academic Emphasis

How much did students say their institution emphasizes spending significant time studying and on academic work? Response options included "Very much," "Quite a bit," "Some," and "Very little."





NSSE 2023 Snapshot

University of Saskatchewan

Item Comparisons

By examining individual NSSE questions, you can better understand what contributes to your institution's performance on the Engagement Indicators. This section displays the five questions^a on which your students scored the highest and the five questions on which they scored the lowest, relative to students in your comparison group. Parenthetical notes indicate whether an item belongs to a specific Engagement Indicator or is a High-Impact Practice. While these questions represent the largest differences (in percentage points), they may not be the most important to your institutional mission or current program or policy goals, or equally available to all students. For additional results, see your *Frequencies and Statistical Comparisons* report.

First-year

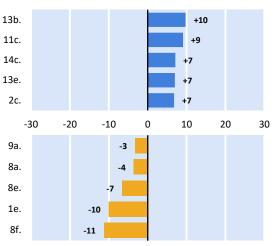
Highest Performing Relative to U15 xON

Quality of interactions with academic advisors^d (QI) Participated in a learning community or some other formal program where... (HIP) Institution emphasis on using learning support services (...)^c (SE) Quality of interactions with other administrative staff and offices (...)^d (QI)

Included diverse perspectives (...) in course discussions or assignments^b (RI)

Lowest Performing Relative to U15 xON

Identified key information from reading assignments^b (LS) Discussions with... People of races or ethnicities other than your own^b (DD) Discussions with...People with sexual orientations other than your own Worked with other students on course projects or assignments^b (CL) Discussions with...People from countries other than your own



Percentage Point Difference with U15 xON

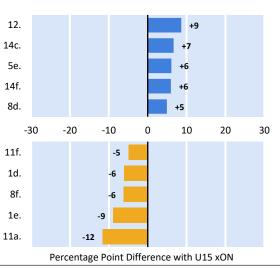


Highest Performing Relative to U15 xON

About how many courses have included a community-based project (service-learning)? ^e (HIP)						
Institution emphasis on using learning support services () ^c (SE)						
Instructors provided prompt and detailed feedback on tests or completed assignments ^c (ET)						
Institution emphasis on providing support for your overall well-being ^c (SE)						
Discussions with People with political views other than your own ^b (DD)						
Lowest Performing Relative to U15 xON						
Completed a culminating senior experience () (HIP)						
Prepared for exams by discussing or working through course material w/other students $^{\mathrm{b}}$ (CL)						

Discussions with...People from countries other than your own Worked with other students on course projects or assignments^b (CL)

Participated in an internship, co-op, field exp., student teach., clinical placemt. (HIP)



a. The items on this page come from the Engagement Indicators (EIs), High-Impact Practices (HIPs), Sense of Belonging (SB), the academic challenge questions on page 2, and four additional questions about effective teaching (new in 2021). Key to abbreviations for EI items: HO = Higher-Order Learning, RI = Reflective & Integrative Learning, LS = Learning Strategies, QR = Quantitative Reasoning, CL = Collaborative Learning, DD = Discussions with Diverse Others, SF = Student-Faculty Interaction, ET = Effective Teaching Practices, QI = Quality of Interactions, SE = Supportive Environment.

b. Combination of students responding "very often" or "often."

d. Rated at least 6 on a 7-point scale.

e. Percentage reporting at least "some."

f. Estimate based on the reported amount of course preparation time spent on assigned reading.

g. Estimate based on number of assigned writing tasks of various lengths.

h. Combination of students responding "strongly agree" or "agree."

c. Combination of students responding "very much" or "quite a bit."



NSSE 2023 Snapshot

University of Saskatchewan

How Students Assess Their Experience

Students' perceptions of certain aspects of cognitive and affective development, as well as their overall satisfaction with the institution, provide useful evidence of their educational experiences. For more details, see your Frequencies and Statistical Comparisons report.

Perceived Gains Among Seniors

Students reported how much their experience at your institution contributed to their knowledge, skills, and personal development in ten areas.

Satisfaction with USask

Students rated their overall experience at the institution, and whether or not they would choose it again.

USask

USask

USask

USask

0%

U15 xON

U15 xON

0%

U15 xON

U15 xON

Percentage Rating Their Overall Experience

as "Excellent" or "Good"

25%

Percentage Who Would "Definitely" or

"Probably" Attend This Institution Again

25%

77%

75%

75%

75%

50%

75%

85%

85%

78%

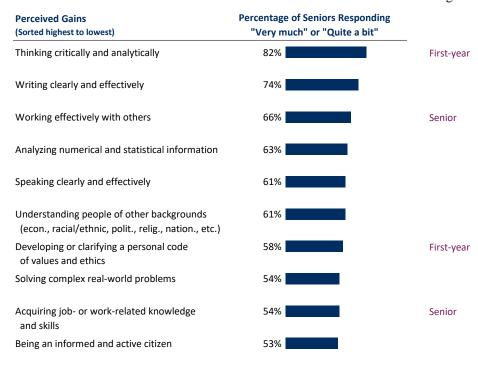
79%

75%

100%

50%

100%



Administration Details

Response Summary

	Count	Resp. rate	Female	Full-time
First-year	1,515	36%	64%	94%
Senior	1,211	28%	61%	90%

See your Administration Summary and Respondent Profile reports for

Additional Questions

Your institution administered the following additional question sets: **Career & Workforce Preparation** U15 xOntario See your Topical Module and Consortium reports for results.

What is NSSE?

more information.

NSSE annually collects information at hundreds of four-year colleges and universities about student participation in activities and programs that promote their learning and personal development. The results provide an estimate of how undergraduates spend their time and what they gain from attending their college or university. Institutions use their data to identify aspects of the undergraduate experience that can be improved through changes in policy and practice.

NSSE has been in operation since 2000 and has been used at nearly 1,700 colleges and universities in the US and Canada. More than 90% of participating institutions administer the survey on a periodic basis.

Visit our website: nsse.indiana.edu Prepared 2023-08-14